# UPort<sup>™</sup> 200/400 Series Quick Installation Guide

# Edition 4.0, November 2016

# Technical Support Contact Information www.moxa.com/support

Moxa Americas: Toll-free: 1-888-669-2872 Tel: 1-714-528-6777 Fax: 1-714-528-6778

Moxa Europe:

Tel: +49-89-3 70 03 99-0 Fax: +49-89-3 70 03 99-99

Moxa India:

Tel: +91-80-4172-9088 Fax: +91-80-4132-1045 Moxa China (Shanghai office):

Toll-free: 800-820-5036 Tel: +86-21-5258-9955 Fax: +86-21-5258-5505

Moxa Asia-Pacific:

Tel: +886-2-8919-1230 Fax: +886-2-8919-1231



P/N: 1802002001013

# Overview

The UPort™ 200/400 series industrial-grade USB 2.0 hubs expand 1 USB port to 4 or 7 ports. The hubs are designed to provide true USB 2.0 Hi-Speed 480 Mbps data transmission through each port, even for heavy-load applications. As USB-IF certified products, the UPort™ 200/400 series have passed high speed compliance testing and are eligible to bear the USB logo. In addition to providing ESD level 4 protection from static damage, the UPort™ 200/400 series offers a power jack and terminal block dual power input solution for industrial environments.

#### The following models comprise the UPort™ 400 series:

UPort<sup>™</sup> 404: 4-port industrial grade USB hub, adaptor included. UPort<sup>™</sup> 407: 7-port industrial grade USB hub, adaptor included. UPort<sup>™</sup> 404-T: 4-port industrial grade USB hub, wide temperature. UPort<sup>™</sup> 407-T: 7-port industrial grade USB hub, wide temperature.

## The following models comprise the UPort™ 200 series:

UPort™ 204: 4-port entry level USB hub, adaptor included. UPort™ 207: 7-port entry level USB hub, adaptor included.

#### **Features**

- Hi-Speed USB 2.0 for up to 480 Mbps USB transmission
- USB-IF certification
- 15KV ESD Level 4 protection for all USB ports
- Comprehensive diagnostic LEDs

## UPort™ 400 series features:

- Dual power input supply (power jack and terminal block)
- Rugged metal housing
- DIN-Rail and wall mountable
- Bus power or external power options (UPort<sup>™</sup> 404)

#### UPort™ 200 series features:

- External power input supply (power jack)
- · Rugged housing
- Wall mountable
- Bus power or external power options (UPort<sup>™</sup> 204)

# **Ordering Information**

## Package Checklist

The UPort<sup>TM</sup> 200/400 series package should contain the following items. If any of these items is missing or damaged, please contact Moxa for replacement.

- 1 UPort 200 or 400 USB hub
- USB Cable: CBL-USBA/B-100
- 100 to 240 VAC power adapter suitable for your region (excluding T models)
- Wall-mounting kit: WK-35-02 (for UPort 400 models only)
- Quick installation guide (printed)
- Warranty card

## Optional Accessories (can be purchased separately)

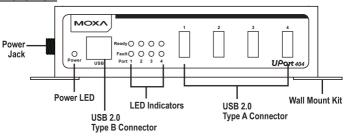
For the UPort 400 Series:

- DK-UP1200: Flat DIN-rail mount with WK-35-02 (2 wall-mounting plates) and DK35A (2 DIN-rail plates with 4 screws)
- DK-25-01: Edge DIN-rail mount (25 x 48.3 mm DIN-rail kit with 2 screws)

## **Hardware Introduction**

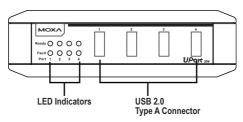
An example of the UPort™ 404 front panel:

#### **Front View**

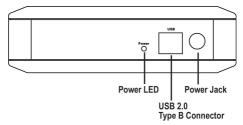


An example of the UPort™ 204 front/back panel:

## **Front View**



## **Back View**



## **LED Indicators**

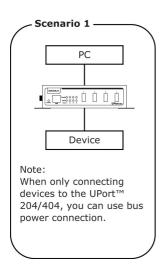
The LED indicators on the panel are used to display status as follows:

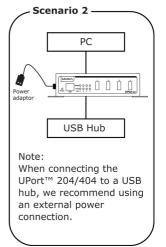
Туре	Color	Meaning		
Ready	Green	Steady on: Power is on and UPort™ is functioning normally		
	Off	1. No device connected		
		2. Device cannot be detected		
Fault	Red	Steady on: Device over current is detected		
Power	Yellow	Bus power		
	Green	External power		

## **Power Input Supply**

The following table shows power input supply.

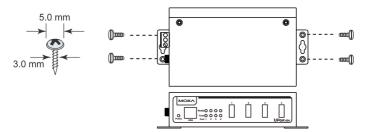
	UPort™ 404	UPort™ 407	UPort™ 204	UPort™ 207
Bus Power	✓	-	✓	-
Self-Power	✓	✓	✓	✓





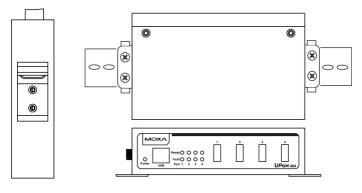
# **Wall Mounting**

The UPort<sup>TM</sup> 400 series comes with two metal attachment plates to allow installation on a wall. First, attach the brackets to the back of the UPort<sup>TM</sup> 400 with screws. Next, mount the unit to a wall with screws. Screws should be less than 5.0 mm in head diameter, and less than 3.0 mm in shaft diameter



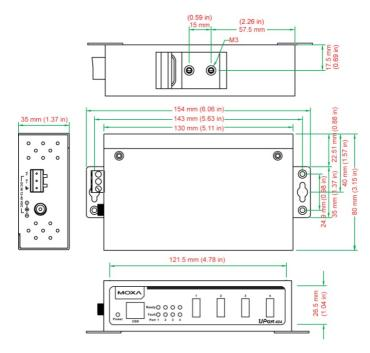
# **DIN-Rail Mounting**

The UPort  $^{\text{TM}}$  400 series comes with DIN-Rail kit to allow installation on a DIN-Rail. DIN-Rail attachments can be purchased separately to attach the product to a DIN-Rail. The DIN-Rail attachments should be oriented with the metal springs on top.

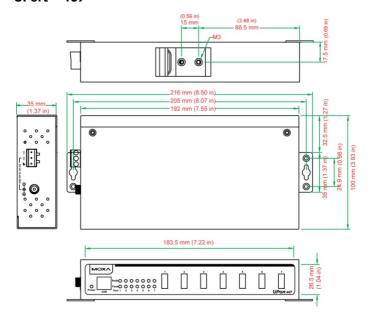


# **Dimensions**

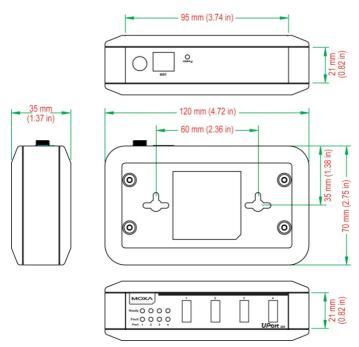
# UPort<sup>™</sup> 404



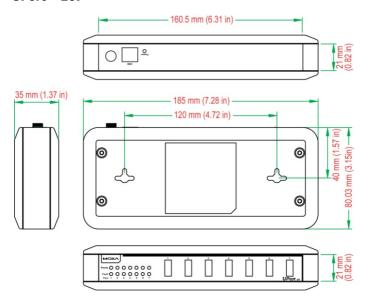
# UPort<sup>™</sup> 407



# UPort<sup>™</sup> 204



# UPort<sup>™</sup> 207



# **Specifications**

#### **USB Interface**

Compliance: USB 1.1/2.0 compliant Upstream: 1 USB port, Type B connector

Downstream:

UPort™ 204/404: 4 USB ports, Type A connectors UPort™ 207/407: 7 USB ports, Type A connectors

Speed: 480 Mbps (Hi-Speed USB) and 12 Mbps (Full-Speed USB)

# **Physical Characteristics**

Housing:

UPort™ 200 series: Polycarbonate (PC)

UPort™ 400 series: Aluminum

Dimensions:

UPort™ 404/404-T: 80 x 35 x 130 mm (3.15 x 1.38 x 5.12 in) UPort<sup>™</sup> 407/407-T:  $100 \times 35 \times 192 \text{ mm}$  (3.94 x 1.38 x 7.55 in)

UPort™ 204: 70 x 35 x 120 mm (2.76 x 1.38 x 4.72 in) UPort™ 207: 80 x 35 x 185 mm (3.15 x 1.38 x 7.28 in)

## **Environmental Limits**

Operating Temperature:

Standard Models: 0 to 60°C (32 to 140°F) Wide Temp. Models: -40 to 85°C (-40 to 185°F)

Operating Humidity: 5 to 95% RH

(For use in Pollution Degree 2 environments)

Storage Temperature:

Standard Models: -20 to 75°C (-4 to 167°F) Wide Temp. Models: -40 to 85°C (-40 to 185°F)

#### **Power Requirements**

Input Voltage: 12 to 40 VDC (external power)

Power Consumption:

UPort™ 404:

1300 mA @ 12 VDC, 690 mA @ 24 VDC, 470 mA @ 36 VDC UPort™ 407:

2300 mA @ 12 VDC, 1130 mA @ 24 VDC, 790 mA @ 36 VDC UPort™ 204:

1210 mA @ 12 VDC, 610 mA @ 24 VDC, 430 mA @ 36 VDC UPort™ 207:

2170 mA @ 12 VDC, 1070 mA @ 24 VDC, 730 mA @ 36 VDC Regulatory Approvals:

EN61000-3-2, EN61000-3-3, EN61000-4-2, EN61000-4-3,

EN61000-4-4, EN61000-4-5, EN61000-4-6, EN61000-4-8, EN61000-4-11, EN61000-6-2, EN61000-6-4, FCC Part 15 Class A,

UL508\*, LVD

\*Maximum Surrounding Air Temperature: 60°C

#### Warranty

Warranty Period: 5 years

Details: See www.moxa.com/warranty

# **Compliance Notice**



## **CE Warming**

This is a Class A product. In a domestic environment, this product may cause radio interference in which case the user may be required to take appropriate measures.

## **Federal Communications Commission Statement**

FCC - This device complies with part 15 of the FCC Rules. Operation is subject to the following two conditions: (1) This device may not cause harmful interference, and (2) this device must accept any interference received, including interference that may cause undesired operation.



## **FCC Warming**

This equipment has been tested and found to comply with the limits for a Class A digital device, pursuant to part 15 of the FCC Rules. These limits are designed to provide reasonable protection against harmful interference when the equipment is operated in a commercial environment. This equipment generates, uses, and can radiate radio frequency energy and, if not installed and used in accordance with the instruction manual, may cause harmful interference to radio communications. Operation of this equipment in a residential area is likely to cause harmful interference in which case the user will be required to correct the interference at his own expense.